Configure ASA Border Gateway Protocol

Contents

Introduction Prerequisites Requirements Components Used **Background Information** Guidelines and Limitations **BGP** and Memory Usage BGP and Failover Recursive Route Resolution **BGP Finite-State Machine Operation Configure** eBGP Configuration Network Diagram ASA-1 Configuration ASA-2 Configuration **iBGP** Configuration Network Diagram ASA-1 Configuration ASA-2 Configuration Differences between eBGP and iBGP eBGP-Multihop ASA-1 Configuration ASA-2 Configuration **BGP Route-Filtering** ASA BGP Configuration in Multi-Context **Verify** Verify eBGP Neighborship **BGP** Routes

ASA-1 Configuration

ASA-2 Configuration

Specific eBGP Route Detail

BGP Summary

Verify iBGP Neighborship

Specific iBGP Route Detail

TTL Value for BGP Packets

Recursive Route Resolution Process

ASA BGP and Graceful Restart Capability

Troubleshoot

Debug

Introduction

This document describes the steps required to enable Border Gateway Protocol (BGP) (eBGP/iBGP) routing and other issues.

Prerequisites

Requirements

Cisco recommends that you have knowledge of these topics:

- Dynamic Routing Protocols
- <u>Cisco BGP Overview</u>
- BGP Case Studies

Components Used

This document is based on the Cisco Firepower 2100 Series Firewall that runs Cisco ASA Software Version 9.16

The information in this document was created from the devices in a specific lab environment. All of the devices used in this document started with a cleared (default) configuration. If your network is live, ensure that you understand the potential impact of any command.

Background Information

This document also addresses how to establish a BGP routing process, configure general BGP parameters, route-filtering on an Adaptive Security Appliance (ASA), and troubleshoot neighborship related issues. This feature was introduced in ASA Software Version 9.2.1.

Guidelines and Limitations

- BGP is supported in both single and multi-mode with IPv4 and IPv6 address family.
- Multi-mode is equivalent to the Cisco IOS[®] BGP VPNv4 (VPN Routing and Forwarding (VRF) address family). Per context router, BGP is similar to per VRF IPv4 address family in Cisco IOS.
- Only one Autonomous System (AS) number is supported for all contexts similar to one global AS for all address families in Cisco IOS.
- Does not support transparent firewall mode. BGP is supported only in routed mode.
- The system does not add route entries for the IP address received over PPPoE in the CP route table. BGP always looks into the CP route table to initiate the TCP session, hence BGP does not form a TCP session. Thus, BGP over PPPoE is not supported.
- To avoid adjacency flaps due to route updates that are dropped if the route update is larger than the minimum MTU on the link, ensure that you configure the same MTU on the interfaces on both sides of the link.
- The BGP table of the member unit is not synchronized with the control unit table. Only its routing table is synchronized with the control unit routing table.
- The AS number can be configured with the use of the **router bgp** <**as_num**> command which can be

used in order to enable per context address family.

• BGP has six processes that support all of the contexts, and the details are available with the **show process** command. These processes are BGP Task, BGP Scheduler, BGP Scanner, BGP Router, BGP I/O, and BGP Event.

<#root>

ASA-1(config)# show proc | in BGP Mwe 0x0000000010120d0 0x00007ffecc8ca5c8 0x000000006136380 0 0x00007ffecc8c27c0 29432/32768 BGP Task Mwe 0x000000000fb3acd 0x00007ffecba47b48 0x000000006136380 11 0x00007ffecba3fd00 31888/32768 BGP Scheduler Lwe 0x00000000fd3e40 0x00007ffecd3373e8 0x000000006136380 26 0x00007ffecd32f5f0 30024/32768 BGP Scanner Mwe 0x000000000fd70b9 0x00007ffecd378cd8 0x000000006136380 10 0x00007ffecd370eb0 28248/32768 BGP Router Mwe 0x00000000fc9f84 0x00007ffecd32f3e8 0x000000006136380 2 0x00007ffecd3275a0 30328/32768 BGP I/O Mwe 0x000000000100c125 0x00007ffecd33f458 0x000000006136380 0 0x00007ffecd337640 32032/32768 BGP Event

- The system context has global configurations common to all the contexts similar to Cisco IOS which has global configurations for all the address families.
- Configurations that have control over best path calculation, logging neighbor, TCP path Maximum Transition Unit (MTU) discovery, global timers for keepalive, hold time, and so on are available in the system context under the router BGP command mode.
- BGP policy command support is under the address family mode per-user context.
- All standard communities and path attributes are supported.
- Remotely Triggered Black Hole (RTBH) is supported using static null0 route configuration.
- The next-hop information has been added to the input routing table itself in the Network Processor (NP). Previously this was available only in the output routing table. This change was completed in order to support the addition of BGP routes into the NP forwarding tables (since BGP routes do not have an egress interface identified in the CP, there is no way to determine which output routing table to update the next-hop information with).
- Recursive Route Lookup is supported.
- Redistribution with other protocols such as connected, static, Routing Information Protocol (RIP),

Open Shortest Path First (OSPF), and Enhanced Interior Gateway Routing Protocol (EIGRP) is supported.

- The **no router bgp** <**as_no**> [with confirmation prompt] command removes BGP configurations in all contexts.
- Route control databases such as route-maps, access-list, prefix lists, community lists, and as-path access lists are virtualized and provided per context.
- A new command, **show asp table routing address** *<addr> resolved* is introduced in order to display the recursively resolved BGP routes in the NP forwarding table.
- A new command, **show bgp system-config**, is introduced in multi-mode in order to display system context BGP configurations.
- Loopback interface support for BGP traffic
- BGP support for IPv6
- BGP support for advertised maps
- BGP support for ASA clustering
- Graceful restart supported for IPv6

BGP and Memory Usage

The **show route summary command** is used in order to get the memory usage of individual routing protocols.

BGP and Failover

- BGP is supported in Active/Standby and Active/Active HA configurations.
- Only the Active unit listens on TCP port 179 for BGP connections from peers.
- The Standby unit does not participate in BGP peering, and hence does not listen on TCP port 179 and does not maintain the BGP tables.
- BGP route additions and deletions are replicated from the Active to the Standby unit.
- Upon failover, the new Active unit listens on TCP port 179 and initiates the BGP adjacency establishment with peers.
- Without Nonstop Forwarding (NSF), adjacency establishment takes time with the peer again after failover, within which BGP routes are not learned from the peer. This depends upon the next BGP keepalive (default 60 seconds) from the peer for which the ASA responds with restore (RST), which leads to an old connection termination at the peer end, and subsequently, a next new connection is established.
- During the BGP reconvergence period, the new Active unit continues to forward traffic with the previously replicated routes.
- The BGP reconvergence timer period is currently set to 210 seconds (the **show route failover** command shows the timer value) in order to give sufficient time for BGP to establish adjacencies and exchange routes with its peers.
- After the BGP reconvergence timer expires, all the stale BGP routes are purged from the Routing Information Base (RIB).
- The BGP router-id is synced from the Active unit to the Standby unit. The BGP router-id computation is disabled on the Standby unit.
- The **write standby** command is strongly discouraged since the bulk sync does not happen in that case, which leads to the loss of dynamic routes on the standby.

Recursive Route Resolution

- The egress interface information for BGP routes is not available in the CP (a direct consequence of the fact that BGP neighbors can be multiple hops away unlike other routing protocols).
- The BGP routes with the next hop information are added to the NP input routing table, but they are not resolved yet.
- When the first packet of a flow that matches a BGP route prefix enters the ASA in the slow path, the route is resolved and the egress interface is determined by recursively that looks up the NP input routing table.
- Whenever the routing table changes (from the CP), a context-specific routing table timestamp is incremented.
- When the next packet of a flow that matches a BGP route enters the ASA in the fast path, the ASA compares the timestamp of the route entry with the context-specific routing table timestamp. If the two timestamps do not match, the recursive route resolution process is initiated again and the route entry timestamp is updated to be the same as the routing table timestamp. You can verify timestamps with the **show asp table routing** command. The **show asp table routing address <route>** command shows the time stamp of a particular route entry and the **show asp table routing** command shows the routing table timestamp.
- The recursive route resolution process for a destination prefix can be forced when you enter the **show asp table routing address <addr> resolved** command.
- The depth of the recursive route lookups is currently restricted to four. Packets that require lookup after four are dropped with the drop reason "No route to host (no-route)" and there is no special drop reason for recursive lookup failure.
- Recursive route resolution is supported only for BGP routes (not static routes).

BGP Finite-State Machine Operation

BGP peers transition through several states before they become adjacent neighbors and exchange routing information. In each of the states, the peers must send and receive messages, process message data, and initialize resources before they proceed to the next state. This process is known as the BGP Finite-State Machine (FSM). If the process fails at any point, the session is torn down and the peers both transition back to an Idle state and begin the process again. Each time a session is torn down, all routes from the peer who is not up are removed from the tables, which causes downtime.

- 1. IDLE the ASA searches the routing table in order to see whether a route exists to reach the neighbor.
- 2. CONNECT the ASA found a route to the neighbor and has completed the three-way TCP handshake.
- 3. ACTIVE the ASA did not receive agreement on the parameters of the establishment.
- 4. OPEN SENT the Open message is sent, with parameters for the BGP session.
- 5. OPEN CONFIRM the ASA received agreement on the parameters to establish a session.
- 6. ESTABLISHED peering is established and routing begins.

State	Listen for TCP?	Initiate TCP?	TCP Up?	Open Sent?	Open Received?	Neighbor Up?
Idle	No					
Connect	Yes					
Active	Yes	Yes				
Open sent	Yes	Yes	Yes	Yes		
Open confirm	Yes	Yes	Yes	Yes	Yes	
Established	Yes	Yes	Yes	Yes	Yes	Yes

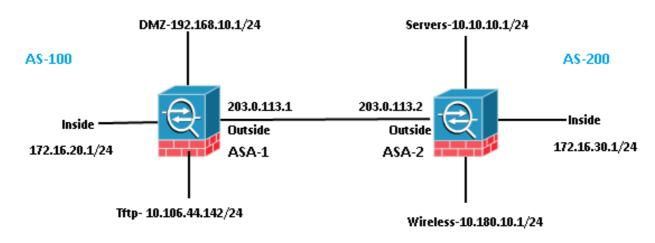
Configure

eBGP Configuration

BGP runs between routers in different autonomous systems. By default, in eBGP (peering in two different Autonomous Systems (ASs)) IP TTL is set to 1 which means peers are assumed to be directly connected. In this case, when a packet crosses one router, TTL becomes 0 and then the packet is dropped beyond that. In cases where the two neighbors are not directly connected (for example, peering with loopback interfaces or peering when devices are multiple hops away) you need to add the **neighbor x.x.x. ebgp-multihop <TTL>** command. Otherwise, BGP neighborship cannot be established. In addition, an eBGP peer advertises all the best routes it knows or it has learned from its peers (whether eBGP peer or iBGP peer), which is not in the case of iBGP.

Network Diagram

EBGP Neighborship



ASA-1 Configuration

router bgp 100 bgp log-neighbor-changes bgp bestpath compare-routerid

```
address-family ipv4 unicast
neighbor 203.0.113.2 remote-as 200
neighbor 203.0.113.2 activate
network 192.168.10.0 mask 255.255.255.0
network 172.16.20.0 mask 255.255.255.0
network 10.106.44.0 mask 255.255.255.0
no auto-summary
no synchronization
exit-address-family
```

ASA-2 Configuration

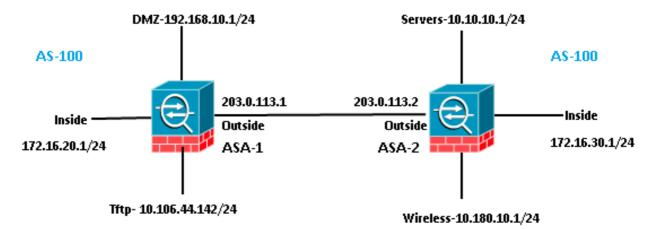
```
router bgp 200
bgp log-neighbor-changes
bgp bestpath compare-routerid
address-family ipv4 unicast
neighbor 203.0.113.1 remote-as 100
neighbor 203.0.113.1 activate
network 10.10.10.0 mask 255.255.255.0
network 10.180.10.0 mask 255.255.255.0
network 172.16.30.0 mask 255.255.255.0
no auto-summary
no synchronization
exit-address-family
!
```

iBGP Configuration

In iBGP, there is no restriction that neighbors have to be connected directly. However, an iBGP peer cannot advertise the prefix it learned from an iBGP peer to another iBGP peer. This restriction is there to avoid loops within the same AS. In order to clarify this, when a route is passed to an eBGP peer, the local AS number gets added to the prefix in the as-path, so if we receive the same packet back that states our AS in the as-path, we know that it is a loop, and that packet gets dropped. However, when a route is advertised to an iBGP peer, the local AS number is not added to the as-path, since the peers are in the same AS.

Network Diagram

IBGP Neighborship



ASA-1 Configuration

```
router bgp 100
bgp log-neighbor-changes
bgp bestpath compare-routerid
address-family ipv4 unicast
neighbor 203.0.113.2 remote-as 100
neighbor 203.0.113.2 activate
network 192.168.10.0 mask 255.255.255.0
network 172.16.20.0 mask 255.255.255.0
network 10.106.44.0 mask 255.255.255.0
no auto-summary
no synchronization
exit-address-family
!
```

ASA-2 Configuration

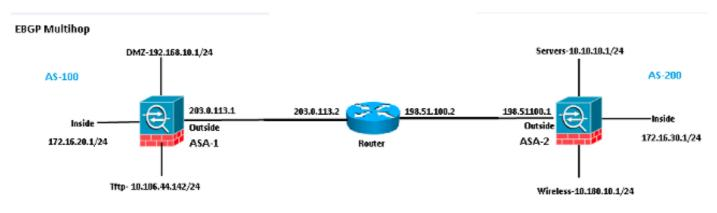
```
router bgp 100
bgp log-neighbor-changes
bgp bestpath compare-routerid
address-family ipv4 unicast
neighbor 203.0.113.1 remote-as 100
neighbor 203.0.113.1 activate
network 10.10.10.0 mask 255.255.255.0
network 10.180.10.0 mask 255.255.255.0
network 172.16.30.0 mask 255.255.255.0
no auto-summary
no synchronization
exit-address-family
```

Differences between eBGP and iBGP

- eBGP peers between two different ASs, whereas iBGP is between the same AS.
- Routes learned from eBGP peers are advertised to other peers (eBGP or iBGP). However, routes learned from an iBGP peer are not advertised to other iBGP peers.
- By default, eBGP peers are set with TTL = 1, which means neighbors are assumed to be directly connected which is not in the case of iBGP. In order to change this behavior for eBGP, enter the **neighbor x.x.x.x ebgp-multihop** <**TTL**> command. Multihop is the term used in eBGP only.
- eBGP routes have an administrative distance of 20, whereas iBGP is 200.
- The next hop remains unchanged when the route is advertised to an iBGP peer. However, it is changed when it is advertised to an eBGP peer by default.

eBGP-Multihop

An ASA with BGP neighborship with another ASA which is one hop away. For neighborship, you need to make sure you have connectivity between neighbors. Ping in order to confirm connectivity. Ensure TCP port 179 is allowed in both directions on the devices in between.



ASA-1 Configuration

router bgp 100 bgp log-neighbor-changes bgp bestpath compare-routerid address-family ipv4 unicast neighbor 198.51.100.1 remote-as 200 neighbor 198.51.100.1 remote-as 200 neighbor 198.51.100.1 activate network 192.168.10.0 mask 255.255.255.0 network 10.106.44.0 mask 255.255.255.0 network 172.16.20.0 mask 255.255.255.0 no auto-summary no synchronization exit-address-family !

ASA-2 Configuration

```
router bgp 200
bgp log-neighbor-changes
bgp bestpath compare-routerid
address-family ipv4 unicast
```

```
neighbor 203.0.113.1 remote-as 100
neighbor 203.0.113.1 ebgp-multihop 2
neighbor 203.0.113.1 activate
network 10.10.10.0 mask 255.255.255.0
network 10.180.10.0 mask 255.255.255.0
network 172.16.30.0 mask 255.255.255.0
no auto-summary
no synchronization
exit-address-family
!
```

BGP Route-Filtering

With BGP you can control a routing update that is sent and received. In this example, a routing update is blocked for network prefix 172.16.30.0/24 which is behind ASA-2. For route filtering, you can only use STANDARD ACL.

```
access-list bgp-in line 1 standard deny 172.16.30.0 255.255.255.0
access-list bgp-in line 2 standard permit any4
router bgp 100
bgp log-neighbor-changes
bgp bestpath compare-routerid
 address-family ipv4 unicast
 neighbor 203.0.113.2 remote-as 200
 neighbor 203.0.113.2 activate
 network 192.168.10.0 mask 255.255.255.0
 network 172.16.20.0 mask 255.255.255.0
 network 10.106.44.0 mask 255.255.255.0
 distribute-list bgp-in in
 no auto-summary
 no synchronization
 exit-address-family
ļ
Verify the routing table.
<#root>
ASA-1(config)#
show bgp cidr-only
BGP table version is 6, local router ID is 203.0.113.1
Status codes: s suppressed, d damped, h history, * valid, > best, i - internal,
              r RIB-failure, S Stale, m multipath
Origin codes: i - IGP, e - EGP, ? - incomplete
   Network
                    Next Hop
                                  Metric LocPrf Weight Path
*> 10.10.10.0/24
                    203.0.113.2
                                         0
                                                       0 200 i
```

*> 10.106.44.0/24	0.0.0.0	0	32768	i
*> 10.180.10.0/24	203.0.113.2	0	0	200 i
*> 172.16.20.0/24	0.0.0.0	0	32768	i
*> 192.168.10.0/16	0.0.0.0	0	32768	i

Verify Access Control List (ACL) hit counts.

<#root>

ASA-1(config)#

show access-list bgp-in

```
access-list bgp-in; 2 elements; name hash: 0x3f99de19
access-list bgp-in line 1 standard deny 172.16.30.0 255.255.255.0 (hitcnt=1) 0xb5abad25
access-list bgp-in line 2 standard permit any4 (hitcnt=4) 0x59d08160
```

Similarly, you can use an ACL in order to filter what is sent with out in the distribute-list command.

ASA BGP Configuration in Multi-Context

BGP is supported in multi-context. In the case of multi-context, you first need to define the BGP router process in the system context. If you try to create a BGP process without defining it in the system context, you get this error.

```
<#root>
ASA-1/admin(config)#
router bgp 100
%BGP process cannot be created in non-system context
ERROR: Unable to create router process
First we Need to define it in system context.
ASA-1/admin(config)#
changeto context system
ASA-1(config)#
router bgp 100
ASA-1(config-router)#
exit
```

Now create bgp process in admin context.

```
ASA-1(config)#
```

changeto context admin

ASA-1/admin(config)#

router bgp 100

ASA-1/admin(config-router)#

Verify

Verify eBGP Neighborship

Verify the TCP connection on port 179.

<#root>

ASA-1(config)#

show asp table socket

Protocol	Socket	State	Local Address	Foreign Address
SSL	00001478	LISTEN	172.16.20.1:443	0.0.0:*
ТСР	000035e8	LISTEN	203.0.113.1:179	0.0.0:*
ТСР	00005cd8	ESTAB	203.0.113.1:44368	203.0.113.2:179
SSL	00006658	LISTEN	10.106.44.221:443	0.0.0:*

Show the BGP neighbors.

<#root>

ASA-1(config)#

show bgp neighbors

BGP neighbor is 203.0.113.2

, context single_vf,

```
remote AS 200, external link
```

>> e

BGP

BGP version 4, remote router ID 203.0.113.2 BGP state = Established, up for 00:04:42 Last read 00:00:13, last write 00:00:17, hold time is 180, keepalive interval is 60 seconds Neighbor sessions: 1 active, is not multisession capable (disabled) Neighbor capabilities: Route refresh: advertised and received(new) Four-octets ASN Capability: advertised and received Address family IPv4 Unicast: advertised and received Multisession Capability: Message statistics: InQ depth is 0 OutQ depth is 0 Rcvd Sent 1 Opens: 1 Notifications: 0 0 Updates: 2 2 5 Keepalives: 5 0 Route Refresh: 0 Total: 8 8 Default minimum time between advertisement runs is 30 seconds For address family: IPv4 Unicast Session: 203.0.113.2 BGP table version 7, neighbor version 7/0 Output queue size : 0 Index 1 1 update-group member Rcvd Sent Prefix activity: ____ ____ Prefixes Current: 3 3 (Consumes 240 bytes) Prefixes Total: 3 3 Implicit Withdraw: 0 0 Explicit Withdraw: 0 0 Used as bestpath: n/a 3 Used as multipath: 0 n/a Outbound Inbound Local Policy Denied Prefixes: ------_____ Bestpath from this peer: 3 n/a Total: 3 0 Number of NLRIs in the update sent: max 3, min 0 Address tracking is enabled, the RIB does have a route to 203.0.113.2

Connections established 1; dropped 0 Last reset never Transport(tcp) path-mtu-discovery is enabled Graceful-Restart is disabled

BGP Routes

ASA-1 Configuration

<#root>

ASA-1(config)#

show route bgp

Codes: L - local, C - connected, S - static, R - RIP, M - mobile, B - BGP
D - EIGRP, EX - EIGRP external, O - OSPF, IA - OSPF inter area
N1 - OSPF NSSA external type 1, N2 - OSPF NSSA external type 2
E1 - OSPF external type 1, E2 - OSPF external type 2
i - IS-IS, su - IS-IS summary, L1 - IS-IS level-1, L2 - IS-IS level-2
ia - IS-IS inter area, * - candidate default, U - per-user static route
o - ODR, P - periodic downloaded static route, + - replicated route

Gateway of last resort is 10.106.44.1 to network 0.0.0.0

```
B 10.10.10.0 255.255.255.0 [20/0] via 203.0.113.2, 00:05:48
```

B 10.180.10.0 255.255.255.0 [20/0] via 203.0.113.2, 00:05:48

B 172.16.30.0 255.255.255.0 [20/0] via 203.0.113.2, 00:05:48

ASA-2 Configuration

<#root>

ASA-2#

show route bgp

Codes: L - local, C - connected, S - static, R - RIP, M - mobile, B - BGP D - EIGRP, EX - EIGRP external, O - OSPF, IA - OSPF inter area N1 - OSPF NSSA external type 1, N2 - OSPF NSSA external type 2 E1 - OSPF external type 1, E2 - OSPF external type 2 i - IS-IS, su - IS-IS summary, L1 - IS-IS level-1, L2 - IS-IS level-2 ia - IS-IS inter area, * - candidate default, U - per-user static route o - ODR, P - periodic downloaded static route, + - replicated route

Gateway of last resort is not set

B 10.106.44.0 255.255.255.0 [20/0] via 203.0.113.1, 00:36:32 B 172.16.20.0 255.255.255.0 [20/0] via 203.0.113.1, 00:36:32 In order to see routes for a specific ASA, enter the **show route bgp <AS-No.>** command.

<#root>

ASA-1(config)#

show route bgp ?

```
exec mode commands/options:
  100 Autonomous system number
  | Output modifiers
  <cr>
```

Specific eBGP Route Detail

<#root>

ASA-1(config)#

show route 172.16.30.0

```
Routing entry for 172.16.30.0 255.255.255.0
Known via "bgp 100", distance 20, metric 0
Tag 200, type external
Last update from 203.0.113.2 0:09:43 ago
Routing Descriptor Blocks:
* 203.0.113.2, from 203.0.113.2, 0:09:43 ago
Route metric is 0, traffic share count is 1
AS Hops 1-----> ASA HOP is one
Route tag 200
MPLS label: no label string provided
```

<#root>

ASA-1(config)#

show bgp cidr-only

BGP table version is 7, local router ID is 203.0.113.1 Status codes: s suppressed, d damped, h history, * valid, > best, i - internal, r RIB-failure, S Stale, m multipath Origin codes: i - IGP, e - EGP, ? - incomplete

Network	Next Hop	Metric LocPrf	Weight	Path
*> 10.10.10.0/24	203.0.113.2	0	0	200 i
*> 10.106.44.0/24	0.0.0.0	0	32768	i
*> 10.180.10.0/24	203.0.113.2	0	0	200 i

*> 172.16.20.0/24	0.0.0.0	0	32768	i
*> 172.16.30.0/24	203.0.113.2	0	0	200 i

BGP Summary

<#root>

ASA-1(config)#

show bgp summary

BGP router identifier 203.0.113.1, local AS number 100 BGP table version is 7, main routing table version 7 6 network entries using 1200 bytes of memory 6 path entries using 480 bytes of memory 2/2 BGP path/bestpath attribute entries using 416 bytes of memory 1 BGP AS-PATH entries using 24 bytes of memory 0 BGP route-map cache entries using 0 bytes of memory 0 BGP filter-list cache entries using 0 bytes of memory BGP using 2120 total bytes of memory BGP activity 6/0 prefixes, 6/0 paths, scan interval 60 secs

Neighbor	V	AS MsgRc∨d MsgSent	TblVer	InQ Out	Q Up/Down	State/PfxRcd
203.0.113.2	4	200 16 17	7	0	0 00:14:19	3

<#root>

ASA-1(config)#

show route summary

IP routing tab	le maximum-pa	aths is 3				
Route Source	Networks	Subnets	Replicates	Overhead	Memory (bytes)	
connected	0	8	0	704	2304	
static	2	5	0	616	2016	
ospf 1	0	0	0	0	0	
Intra-area: O Inter-area: O External-1: O External-2: O						
NSSA Externa	l-1: 0 NSSA H	External-2: C)			
bgp 100	0	3	0	264	864	
External: 3	Internal: 0 I	_ocal: 0				
internal	7				3176	
Total	9	16	0	1584	8360	

Verify iBGP Neighborship

<#root>

ASA-1(config)#

show bgp neighbors

```
BGP neighbor is 203.0.113.2, context single_vf,
remote AS 100, internal link
>> iBGP
 BGP version 4, remote router ID 203.0.113.2
 BGP state = Established, up for 00:02:19
 Last read 00:00:13, last write 00:00:17, hold time is 180, keepalive interval is
 60 seconds
 Neighbor sessions:
    1 active, is not multisession capable (disabled)
 Neighbor capabilities:
    Route refresh: advertised and received(new)
    Four-octets ASN Capability: advertised and received
   Address family IPv4 Unicast: advertised and received
    Multisession Capability:
 Message statistics:
    InQ depth is 0
    OutQ depth is 0
                   Sent
                              Rcvd
    Opens:
                   1
                              1
    Notifications: 0
                              0
    Updates:
                  2
                              2
    Keepalives:
                   5
                              5
                              0
    Route Refresh: 0
    Total:
                   8
                              8
 Default minimum time between advertisement runs is 30 seconds
 For address family: IPv4 Unicast
 Session: 203.0.113.2
 BGP table version 7, neighbor version 7/0
 Output queue size : 0
 Index 1
 1 update-group member
                           Sent
                                      Rcvd
 Prefix activity:
                           ____
                                      ____
    Prefixes Current:
                           3
                                      3
                                                 (Consumes 240 bytes)
    Prefixes Total:
                           3
                                      3
    Implicit Withdraw:
                                      0
                           0
    Explicit Withdraw:
                                      0
                           0
    Used as bestpath:
                           n/a
                                      3
    Used as multipath:
                           n/a
                                      0
                                Outbound
                                            Inbound
 Local Policy Denied Prefixes: ------
                                            _____
    Bestpath from this peer:
                                 3
                                            n/a
    Total:
                                            0
                                 3
 Number of NLRIs in the update sent: max 3, min 0
 Address tracking is enabled, the RIB does have a route to 203.0.113.2
 Connections established 1; dropped 0
 Last reset never
 Transport(tcp) path-mtu-discovery is enabled
 Graceful-Restart is disabled
```

```
ASA-1(config)#
show route 172.16.30.0
Routing entry for 172.16.30.0 255.255.255.0
Known via "bgp 100", distance 20, metric 0, type internal
Last update from 203.0.113.2 0:07:05 ago
Routing Descriptor Blocks:
* 203.0.113.2, from 203.0.113.2, 0:07:05 ago
Route metric is 0, traffic share count is 1
AS Hops 0 ------>> ASA HOP is 0 as it's internal route
```

MPLS label: no label string provided

TTL Value for BGP Packets

<#root>

By default, BGP neighbors have to be directly connected. That is because the TTL value for BGP packets is always 1 (default). So in case a BGP neighbor is not directly connected, you need to define a BGP multi-hop value that depends upon how many hops are in throughout the path.

Here is an example of a TTL value case of directly connected:

<#root>
ASA-1(config)#
show cap bgp detail

5: 06:30:19.789769 6c41.6a1f.25e3 a0cf.5b5c.5060 0x0800 Length: 70
 203.0.113.1.44368 > 203.0.113.2.179: S [tcp sum ok] 3733850223:3733850223(0)
win 32768 <mss 1460,nop,nop,timestamp 15488246 0> (DF) [tos 0xc0] [ttl 1] (id 62822)

6: 06:30:19.792286 a0cf.5b5c.5060 6c41.6a1f.25e3 0x0800 Length: 58
 203.0.113.22.179 > 203.0.113.1.44368: S [tcp sum ok] 1053711883:1053711883(0)
ack 3733850224 win 16384 <mss 1360> [tos 0xc0] [ttl 1] (id 44962)

7: 06:30:19.792302 6c41.6a1f.25e3 a0cf.5b5c.5060 0x0800 Length: 54
 203.0.113.1.44368 > 203.0.113.22.179: . [tcp sum ok] 3733850224:3733850224(0)
ack 1053711884 win 32768 (DF) [tos 0xc0] [ttl 1] (id 52918)

If neighbors are not directly connected then you need to enter the **bgp multihop** command in order to define how many HOPS a neighbor is to increase the TTL value in the IP header.

Here is an example of a TTL value in the case of multi-hop (in this case BGP neighbor is 1 HOP away):

<#root>

ASA-1(config)#

5: 13:10:04.059963 6c41.6a1f.25e3 a0cf.5b5c.5060 0x0800 Length: 70
 203.0.113.1.63136 > 198.51.100.1.179: S [tcp sum ok] 979449598:979449598(0)
win 32768 <mss 1460,nop,nop,timestamp 8799571 0> (DF) [tos 0xc0] (ttl 2, id 62012)

6: 13:10:04.060681 a0cf.5b5c.5060 6c41.6a1f.25e3 0x0800 Length: 70 198.51.100.1.179 > 203.0.113.1.63136: S [tcp sum ok] 0:0(0) ack 979449599 win 32768 <mss 1460,nop,nop, timestamp 6839704 8799571> (DF) [tos 0xac] [tt] 1] (id 60372)

Recursive Route Resolution Process

<#root>

```
ASA-1(config)#
```

show asp table routing

192.168.0.0

in

```
route table timestamp: 66
    255.255.255.255 255.255.255 identity
in
in
    203.0.113.1
                  255.255.255.255 identity
in
    203.0.113.254 255.255.255.255 via 10.13.14.4, outside
    192.0.2.78 255.255.255.255 via 10.16.17.4, DMZ
in
    192.168.0.1
                   255.255.255.255 identity
in
    172.16.20.1
in
                    255.255.255.255 identity
    10.106.44.190 255.255.255.255 identity
in
                  255.255.255.0 via 203.0.113.2, outside (resolved, timestamp: 66)
    10.10.10.0
in
    172.16.30.0
                    255.255.255.0 via 203.0.113.2, outside (resolved, timestamp: 64)
in
    10.180.10.0
in
                    255.255.255.0 via 203.0.113.2, outside (resolved, timestamp: 65)
    203.0.113.0
                    255.255.255.0 outside
in
                                   via 10.13.14.4, outside
in
    172.16.10.0
                    255.255.255.0
in
    192.168.10.0
                    255.255.255.0 via 10.13.14.20, outside
    192.168.20.0
                    255.255.255.0 via 10.16.17.4, DMZ
in
in
    172.16.20.0
                    255.255.255.0
                                   inside
                    255.255.255.0
in
    10.106.44.0
                                   management
```

DMZ

ASA BGP and Graceful Restart Capability

255.255.0.0

BGP support for nonstop forwarding We added support for BGP Nonstop Forwarding. We introduced the following new commands: bgp graceful-restart, neighbor ha-mode graceful-restart

Troubleshoot

- After configuration, you need to ensure both devices have connectivity. Verify ICMP and TCP port 179 connectivity.
- If the BGP peers are not directly connected, then ensure you have eBGP multihop configured.
- If connectivity is correct, the TCP socket can be in the ESTAB state in the show asp table socket command output.
 <#root>

```
ASA-1(config)#
```

```
show asp table socket
```

Protocol	Socket	State	Local Address	Foreign Address
SSL	00001478	LISTEN	172.16.20.1:443	0.0.0.0:*
ТСР	000035e8	LISTEN	203.0.113.1:179	0.0.0:*
ТСР	00005cd8	ESTAB	203.0.113.1:44368	203.0.113.2:179
SSL	00006658	LISTEN	10.106.44.221:443	0.0.0:*

• After a 3-way handshake, both peers exchange BGP OPEN messages and negotiate parameters.

lo. Time B 0.335386	Source 203.0.113.1	Destination 203.0.113.2	Protocol BGP	Length Identific 107.0×d96	ation a (55658)	Info OPEN Me	90622
10 0.340940	203.0.113.2	203.0.113.1	BGP		f (29183)	OPEN Me	
4 [
		its), 107 bytes capt					
		(6c:41:6a:1f:25:e3),					
		203.0.113.1 (203.0.					
), Dst Port:	bgp (179),	Seq: 39719	45606, Ack:	2568998044, Len: 53
	/ Protocol - OPEN Me						
	· · · · · · · · · · · · · · · · · · ·	TTTTTTTTT					
Length: 53							
Type: OPEN / Version: 4	essage (I)						
My AS: 100							
Hold Time: 3	80						
	ier: 203.0.113.1 (20	3.0.113.1)					
	ameters Length; 24	,					
😑 optional Par							
	Parameter: Capabilit;						
	Parameter: Capabilit;						
	Parameter: Capabilit						
⊞ optional i	Parameter: ⊂apabilit	Y					

• After the parameter exchange, both peers exchange routing information with a BGP UPDATE message.

<pre>22 15.623174 205.0.113.1 203.0.113.2 BGP 119 0x9fba (40890) UPDATE Message</pre>	17 0.349988	203.0.113.2	203.0.113.1	BGP	139 0x7202	(29186)	UPDATE	Message,	UPDATE	Message
<pre>Hrame 17: 139 bytes on whre (1112 bits), 139 bytes captured (1112 bits) Ethernet II, Src: Cisco_5c;50:60 (a0:cf:5b:5c;50:60), Dst: Cisco_ff:25:e3 (6c:41:6a:1f:25:e3) Internet Protocol version 4, Src: 203.0.113.2 (203.0.113.2), Dst: 203.0.113.1 (203.0.113.1) Transmission Control Protocol, Src Port: bgp (179), Dst Port: 44368 (44368), Seq: 2568998135, Ack: 3971945678, Len: 85 Border Gateway Protocol - UPDATE Message Marker: fffffffffffffffffffffffffff Length: 62 Type: UPDATE Message (2) unfeasible routes length: 0 bytes Total path attribute length: 27 bytes Path attributes Path attributes MARL_PATH: 200 (9 bytes) MARL_PATH: 200 (9 bytes) MARL_PATH: 200 (9 bytes) NEXT_POP: 203.0.113.2 (7 bytes) NEXT_POP: 203.0.113.2 (7 bytes) NEXT_POP: 203.0.113.2 (7 bytes) NEXT_POP: 203.0.13.2 (7 bytes) NEXT_POP: 203.0.13 (7 bytes) NEXT_POP: 203.0.13 (7 bytes) NEXT_POP:</pre>	22 15,623174	203.0.113.1	203.0.113.2	BGP	119 Ox9fba	(40890)	UPDATE	Message		
<pre>Ethernet II, Src: Cisco_Sc:50:60 (a0:cf:5b:5c:50:60), Dst: Cisco_If:25:e3 (6c:41:6a:1f:25:e3) Internet Protocol Version 4, Src: 203.0.113.2 (203.0.113.2), Dst: 203.0.113.1 (203.0.113.1) Transmission Control Protocol, Src Port: bgp (179), Dst Port: 44368 (44368), Seq: 2568998135, Ack: 3971945678, Len: 85 Border Gateway Protocol - UPDATE Message Marker: fffffffffffffffffffffffffffff Length: 62 Type: UPDATE Message (2) unfeasible routes length: 0 bytes Total path attribute length: 27 bytes Path Attributes Path Attributes Path Attributes NEXT_HOP: 203.0.113.2 (7 bytes) Network layer reachability information: 12 bytes H 0.10.10.0/24 H 10.180.10.0/24 H 10.180.10.0/24</pre>	4			m						
<pre>Internet Protocol Version 4, src: 203.0.113.2 (203.0.113.2), pst: 203.0.113.1 (203.0.113.1) Transmission Control Protocol, Src Port: bgp (179), Dst Port: 44368 (44368), Seq: 2568998135, Ack: 3971945678, Len: 85 Border Gateway Protocol - UPDATE Message Marker: fffffffffffffffffffffffffffff Length: 62 Type: UPDATE Message (2) unfeasible routes length: 0 bytes Total path attribute length: 27 bytes Path attributes Path attributes PATH: 200 (9 bytes) NEXT_HOP: 203.0.113.2 (7 bytes) NEXT_HOP: 203.0.123.2 (</pre>	🖶 Frame 17: 139 b	ytes an wire (1112	bits), 139 bytes capt	tured (111	2 b1ts)					
<pre>Intransmission Control Protocol, Src Port: bgp (179), Dst Port: 44368 (44368), Seq: 2568998135, Ack: 3971945678, Len: 85 Border Gateway Protocol - UPDATE Message Marker: ffffffffffffffffffffffffffffffffffff</pre>										
Border Gateway Protocol - UPDATE Message Marker: ffffffffffffffffffffffffffffffffffff										
<pre>Marker: ffffffffffffffffffffffffffff Length: 62 Type: UPDATE Message (2) unfeasible routes length: 0 bytes Total path attribute length: 27 bytes Path attributes ORIGIN: IGP (4 bytes) As_PATH: 200 (9 bytes) NEXT_HOP: 203.0.113.2 (7 bytes) MULTI_EXT_DISC: 0 (7 bytes) Network layer reachability information: 12 bytes H 10.10.0/24 10.180.10.0/24 H 10.180.10.0/24 </pre>				t Port; 44	368 (44368), 5	eq: 256899	≽B135, A⊂k	: 3971945	5678, Le	m; 85
Length: 62 Type: UPDATE Message (2) unfeasible routes length: 0 bytes Total path attribute length: 27 bytes P Ath attributes P ORIGIN: IGP (4 bytes) P AS_PATH: 200 (9 bytes) P NEXT_HOP: 203.0.113.2 (7 bytes) P NEWT_LDISC: 0 (7 bytes) Network layer reachability information: 12 bytes H 10.10.0.0/24 H 172.16.30.0/24 H 10.180.10.0/24										
Type: UPDATE Message (2) unfeasible routes length: 0 bytes Total path attribute length: 27 bytes Path attributes B ORIGIN: IGP (4 bytes) AS_PATH: 200 (9 bytes) B NEXT_HOP: 203.0.113.2 (7 bytes) B MULTI_EXIT_DISC: 0 (7 bytes) Network layer reachability information: 12 bytes H 10.10.0.0/24 B 10.180.10.0/24		*FFFFFFFFFFFFFFFFFFFFFF	FFFFFFFF							
<pre>unfeasible routes length: 0 bytes Total path attribute length: 27 bytes = Path attributes = ORIGIN: IGP (4 bytes) = As_PATH: 200 (9 bytes) = NEXT_HOP: 203.0.113.2 (7 bytes) = MULTI_EXIT_DISC: 0 (7 bytes) = Network layer reachability information: 12 bytes = 10.10.0.0/24 = 172.16.30.0/24 = 10.180.10.0/24</pre>	-									
Total path attribute Tength: 27 bytes Path attributes ORIGIN: IGP (4 bytes) AS_PATH: 200 (9 bytes) NEXT_HOP: 203.0.113.2 (7 bytes) MULTI_EXIT_DISC: 0 (7 bytes) Network Tayer reachability information: 12 bytes H 10.10.0.0/24 H 172.16.30.0/24 H 10.180.10.0/24										
<pre>Path Attributes # ORIGIN: IGP (4 bytes) # AS_PATH: 200 (9 bytes) # NEXT_HOP: 203.0.113.2 (7 bytes) # MULTI_EXIT_DISC: 0 (7 bytes) Network layer reachability information: 12 bytes # 10.10.10.0/24 # 172.16.30.0/24 # 10.180.10.0/24</pre>										
<pre> ORIGIN: IGP (4 bytes) As_PATH: 200 (9 bytes) NEXT_HOP: 203.0.113.2 (7 bytes) MULTI_EXIT_OTSC: 0 (7 bytes) Network layer reachability information: 12 bytes H 10.10.0.0/24 E 172.16.30.0/24 E 10.180.10.0/24 </pre>			oytes							
<pre> AS_PATH: 200 (9 bytes) NEXT_HOP: 203.0.113.2 (7 bytes) MULTI_EXIT_DISC: 0 (7 bytes) Network layer reachability information: 12 bytes H 10.10.0/24 172.16.30.0/24 H 10.180.10.0/24 </pre>										
<pre>NEXT_HOP: 203.0.113.2 (7 bytes) MULTI_EXIT_DISC: 0 (7 bytes) Network layer reachability information: 12 bytes H 10.10.0/24 172.16.30.0/24 H 10.180.10.0/24</pre>										
■ MULTI_EXIT_DISC: 0 (7 bytes) Network layer reachability information: 12 bytes ■ 10.10.0/24 ■ 10.180.10.0/24 ■ 10.180.10.0/24			(r)							
 Network layer reachability information: 12 bytes ■ 10.10.10.0/24 ■ 172.16.30.0/24 ■ 10.180.10.0/24 			(3)							
H 10.10.10.0/24 H 172.16.30.0/24 H 10.180.10.0/24			rmation: 12 bytes							
⊞ 172.16.30.0/24 ⊞ 10.180.10.0/24										
Border Gateway Protocol - UPDATE Message	\blacksquare 10.180.10.0	5/24								
	🗄 Border Gateway	Protocol - UPDATE	Message							

```
%ASA-7-609001: Built local-host identity:203.0.113.1
%ASA-7-609001: Built local-host outside:203.0.113.2
%ASA-6-302013: Built outbound TCP connection 14 for outside:203.0.113.2/179
(203.0.113.2/179) to identity:203.0.113.1/43790 (203.0.113.1/43790)
%ASA-3-418018: neighbor 203.0.113.2 Up
```

If neighborship is not formed even after a successful TCP 3-way handshake, then the issue is with BGP FSM. Collect a packet capture and syslogs from the ASA and verify which state you have issues with.

Debug

Note: Refer to Important Information on Debug Commands before you use debug commands.

Enter the **debug ip bgp** command in order to troubleshoot neighborship and routing update-related issues.

<#root>

ASA-1(config)#

debug ip bgp ?

exec mode comm	nands/options:
A.B.C.D	BGP neighbor address
events	BGP events
in	BGP Inbound information
ip∨4	Address family
keepalives	BGP keepalives
out	BGP Outbound information
range	BGP dynamic range
rib-filter	Next hop route watch filter events
updates	BGP updates
<cr></cr>	

Enter the debug ip bgp events command in order to troubleshoot neighborship-related issues.

```
<#root>
BGP: 203.0.113.2 active went from Idle to Active
BGP: 203.0.113.2 open active, local address 203.0.113.1
BGP: ses global 203.0.113.2 (0x00007ffec085c590:0) act Adding topology IPv4 Unicast:base
BGP: ses global 203.0.113.2 (0x00007ffec085c590:0) act Send OPEN
BGP: 203.0.113.2 active went from Active to OpenSent
BGP: 203.0.113.2 active sending OPEN, version 4, my as: 100, holdtime 180 seconds,
ID cb007101
```

BGP: 203.0.113.2 active rcv message type 1, length (excl. header) 34 BGP: ses global 203.0.113.2 (0x00007ffec085c590:0) act Receive OPEN BGP: 203.0.113.2 active rcv OPEN, version 4, holdtime 180 seconds
BGP: 203.0.113.2 active rcv OPEN w/ OPTION parameter len: 24
BGP: 203.0.113.2 active rcvd OPEN w/ optional parameter type 2 (Capability) len 6
BGP: 203.0.113.2 active OPEN has CAPABILITY code: 1, length 4
BGP: 203.0.113.2 active OPEN has MP_EXT CAP for afi/safi: 1/1
BGP: 203.0.113.2 active rcvd OPEN w/ optional parameter type 2 (Capability) len 2
BGP: 203.0.113.2 active oPEN has CAPABILITY code: 128, length 0
BGP: 203.0.113.2 active OPEN has

ROUTE-REFRESH

capability(old) for all address-families BGP: 203.0.113.2 active rcvd OPEN w/ optional parameter type 2 (Capability) len 2 BGP: 203.0.113.2 active OPEN has CAPABILITY code: 2, length 0 BGP: 203.0.113.2 active OPEN has ROUTE-REFRESH capability(new) for all address-families BGP: 203.0.113.2 active rcvd OPEN w/ optional parameter type 2 (Capability) len 6 BGP: 203.0.113.2 active OPEN has CAPABILITY code: 65, length 4 BGP: 203.0.113.2 active OPEN has 4-byte ASN CAP for: 200 BGP: 203.0.113.2 active rcvd OPEN w/ remote As 200, 4-byte remote As 200 BGP: 203.0.113.2 active went from OpenSent to OpenConfirm BGP: 203.0.113.2 active went from OpenConfirm to Established

Enter the **debug ip bgp updates** command in order to troubleshoot routing update-related issues.

<#root>

BGP: TX IPv4 Unicast Mem global 203.0.113.2 Changing state from DOWN to WAIT (pending advertised bit allocation). BGP: TX IPv4 Unicast Grp global 4 Created. BGP: TX IPv4 Unicast Wkr global 4 Cur Blocked (not in list). BGP: TX IPv4 Unicast Wkr global 4 Ref Blocked (not in list). BGP: TX IPv4 Unicast Rpl global 4 1 Created. BGP: TX IPv4 Unicast Rpl global 4 1 Net bitfield index 0 allocated. BGP: TX IPv4 Unicast Mem global 4 1 203.0.113.2 Added to group (now has 1 members). BGP: TX IPv4 Unicast Mem global 4 1 203.0.113.2 Staying in WAIT state (current walker waiting for net prepend). BGP: TX IPv4 Unicast Top global Start net prepend. BGP: TX IPv4 Unicast Top global Inserting initial marker. BGP: TX IPv4 Unicast Top global Done net prepend (0 attrs). BGP: TX IPv4 Unicast Grp global 4 Starting refresh after prepend completion. BGP: TX IPv4 Unicast Wkr global 4 Cur Start at marker 1. BGP: TX IPv4 Unicast Grp global 4 Message limit changed from 100 to 1000 (used 0 + 0). BGP: TX IPv4 Unicast Wkr global 4 Cur Unblocked BGP: TX IPv4 Unicast Mem global 4 1 203.0.113.2 Changing state from WAIT to ACTIVE (ready). BGP: TX IPv4 Unicast Mem global 4 1 203.0.113.2 No refresh required. BGP: TX IPv4 Unicast Top global Collection done on marker 1 after 0 net(s). BGP(0): 203.0.113.2 rcvd UPDATE w/ attr: nexthop 203.0.113.2, origin i, metric 0, merged path 200, AS_PATH BGP(0): 203.0.113.2 rcvd 10.10.10.0/24 BGP(0): 203.0.113.2 rcvd 172.16.30.0/24 BGP(0): 203.0.113.2 rcvd 10.180.10.0/24 ----->

Routes rcvd from peer

```
BGP: TX IPv4 Unicast Net global 10.10.10.1/32 Changed.
BGP: TX IPv4 Unicast Net global 172.16.30.0/24 Changed.
BGP: TX IPv4 Unicast Net global 10.180.10.0/24 Changed.
BGP(0): Revise route installing 1 of 1 routes for 10.10.10.0 255.255.255.0 ->
 203.0.113.2(global) to main IP table
BGP: TX IPv4 Unicast Net global 10.10.10.0/24 RIB done.
BGP(0): Revise route installing 1 of 1 routes for 172.16.30.0 255.255.255.0 ->
203.0.113.2(global) to main IP table
BGP: TX IPv4 Unicast Net global 172.16.30.0/24 RIB done.
BGP(0): Revise route installing 1 of 1 routes for 10.180.10.0 255.255.255.0 ->
203.0.113.2(global) to main IP table
BGP: TX IPv4 Unicast Net global 10.180.10.0/24 RIB done.
BGP: TX IPv4 Unicast Tab RIB walk done version 4, added 1 topologies.
BGP: TX IPv4 Unicast Tab Ready in READ-WRITE.
BGP: TX IPv4 Unicast Tab RIB walk done version 4, added 1 topologies.
BGP: TX IPv4 Unicast Tab All topologies are EOR ready.
BGP: TX IPv4 Unicast Tab RIB walk done version 4, added 1 topologies.
BGP: TX IPv4 Unicast Tab Executing.
BGP: TX IPv4 Unicast Wkr global 4 Cur Processing.
BGP: TX IPv4 Unicast Wkr global 4 Cur Reached marker with version 1.
BGP: TX IPv4 Unicast Top global Appending nets from attr 0x00007ffecc9b7b88.
BGP: TX IPv4 Unicast Wkr global 4 Cur Attr change from 0x000000000000000 to
0x00007ffecc9b7b88.
BGP: TX IPv4 Unicast Wkr global 4 Cur Net 10.10.10.0/24 Skipped.
BGP: TX IPv4 Unicast Wkr global 4 Cur Net 172.16.30.0/24 Skipped.
BGP: TX IPv4 Unicast Wkr global 4 Cur Net 10.180.10.0/24 Skipped.
BGP: TX IPv4 Unicast Top global No attributes with modified nets.
BGP: TX IPv4 Unicast Top global Added tail marker with version 4.
BGP: TX IPv4 Unicast Wkr global 4 Cur Reached marker with version 4.
BGP: TX IPv4 Unicast Top global No attributes with modified nets.
BGP: TX IPv4 Unicast Wkr global 4 Cur Done (end of list), processed 1 attr(s),
0/3 net(s), 0 pos.
BGP: TX IPv4 Unicast Grp global 4 Checking EORs (0/1).
BGP: TX IPv4 Unicast Mem global 4 1 203.0.113.2 Send EOR.
BGP: TX IPv4 Unicast Grp global 4 Converged.
BGP: TX IPv4 Unicast Tab Processed 1 walker(s).
BGP: TX IPv4 Unicast Tab Generation completed.
BGP: TX IPv4 Unicast Top global Deleting first marker with version 1.
BGP: TX IPv4 Unicast Top global Collection reached marker 1 after 0 net(s).
BGP: TX IPv4 Unicast Top global First convergence done.
BGP: TX IPv4 Unicast Top global Deleting first marker with version 1.
BGP: TX IPv4 Unicast Top global Collection reached marker 1 after 0 net(s).
BGP: TX IPv4 Unicast Top global Collection done on marker 4 after 3 net(s).
BGP: TX IPv4 Unicast Top global Collection done on marker 4 after 0 net(s).
BGP: TX IPv4 Unicast Net global 192.168.10.0/24 Changed.
BGP: TX IPv4 Unicast Net global 172.16.20.0/24 Changed.
BGP: TX IPv4 Unicast Net global 10.106.44.0/24 Changed.
BGP(0): nettable_walker 10.106.44.0/24 route sourced locally
BGP: topo global: IPv4 Unicast: base Remove_fwdroute for 10.106.44.0/24
BGP: TX IPv4 Unicast Net global 10.106.44.0/24 RIB done.
BGP(0): nettable_walker 172.16.20.0/24 route sourced locally
BGP: topo global: IPv4 Unicast: base Remove_fwdroute for 172.16.20.0/24
BGP: TX IPv4 Unicast Net global 172.16.20.0/24 RIB done.
BGP(0): nettable_walker 192.168.10.0/24 route sourced locally
```

---->

Routes advertised BGP: topo global:IPv4 Unicast:base Remove_fwdroute for 192.168.10.0/24 BGP: TX IPv4 Unicast Net global 192.168.10.0/24 RIB done. BGP: TX IPv4 Unicast Tab RIB walk done version 8, added 1 topologies. BGP: TX IPv4 Unicast Tab Executing. BGP: TX IPv4 Unicast Wkr global 4 Cur Processing. BGP: TX IPv4 Unicast Top global Appending nets from attr 0x00007ffecc9b7c70. BGP: TX IPv4 Unicast Wkr global 4 Cur Attr change from 0x000000000000000 to 0x00007ffecc9b7c70. BGP: TX IPv4 Unicast Rpl global 4 1 Net 10.106.44.0/24 Set advertised bit (total 1). BGP: TX IPv4 Unicast Wkr global 4 Cur Net 10.106.44.0/24 Formatted. BGP: TX IPv4 Unicast Rpl global 4 1 Net 172.16.20.0/24 Set advertised bit (total 2). BGP: TX IPv4 Unicast Wkr global 4 Cur Net 172.16.20.0/24 Formatted. BGP: TX IPv4 Unicast Rpl global 4 1 Net 192.168.10.0/24 Set advertised bit (total 4). BGP: TX IPv4 Unicast Wkr global 4 Cur Net 192.168.10.0/24 Formatted. BGP: TX IPv4 Unicast Top global No attributes with modified nets. BGP: TX IPv4 Unicast Top global Added tail marker with version 8. BGP: TX IPv4 Unicast Wkr global 4 Cur Reached marker with version 8. BGP: TX IPv4 Unicast Top global No attributes with modified nets. BGP: TX IPv4 Unicast Wkr global 4 Cur Replicating. BGP: TX IPv4 Unicast Wkr global 4 Cur Done (end of list), processed 1 attr(s), 4/4 net(s), 0 pos. BGP: TX IPv4 Unicast Grp global 4 Start minimum advertisement timer (30 secs). BGP: TX IPv4 Unicast Wkr global 4 Cur Blocked (minimum advertisement interval). BGP: TX IPv4 Unicast Grp global 4 Converged. BGP: TX IPv4 Unicast Tab Processed 1 walker(s). BGP: TX IPv4 Unicast Tab Generation completed. BGP: TX IPv4 Unicast Top global Deleting first marker with version 4. BGP: TX IPv4 Unicast Top global Collection reached marker 4 after 0 net(s). BGP: TX IPv4 Unicast Top global Collection done on marker 8 after 4 net(s). BGP: TX IPv4 Unicast Top global Collection done on marker 8 after 0 net(s). BGP: TX Member message pool under period (60 < 600). BGP: TX IPv4 Unicast Tab RIB walk done version 8, added 1 topologies.

Enter these commands in order to troubleshoot this feature:

- show asp table socket
- show bgp neighbor
- show bgp Summary
- show route bgp
- show bgp cidr-only
- show route summary