Data sheet Cisco public CISCO
The bridge to possible

Cisco Nexus 9400 Series Switches

Contents

Product overview	3
Features and benefits	6
Product specifications	8
Performance and scalability	10
Supported pluggable optics	11
Software licensing	11
Ordering information	11
Warranty information	12
Product sustainability	12
Service and support	12
Cisco Capital	13
For more information	13
Document history	14

Cisco Nexus® 9400 Series Switches provide high-density 400G solutions in a centralized modular chassis design.

Product overview

The Cisco Nexus 9400 Series centralized modular switches expand the Cisco Nexus 9000 Series portfolio with a new chassis that supports very high port-density 400 Gigabit expansion modules.

As data centers continue to evolve to support next-generation applications such as machine learning that drive massive growth in intra-data-center traffic bandwidth, data-center operators require compact, high-capacity, and highly efficient switches to upgrade data-center fabrics. They need security, automation, visibility, analytics, and assurance. Equipped to support this next-generation cloud architecture, the Cisco Nexus 9400 series switches are based on Cisco Cloud Scale technology.

The Cisco Nexus 9400 series centralized modular architecture can scale up to 25.6 Tbps with a combination of field-replaceable switch cards, expansion modules, power supplies, and fans.

The Cisco Nexus 9400 Series Switch has a new design with a height of 4 rack units and a depth of 24 inches including 8 expansion slots to support 64 ports of 400G, or 128 ports of 200G, or 176 ports of 10/25/50G, with MACsec capability on all ports.

Furthermore, the chassis architecture supports a supervisor and up to 8 expansion modules, fan tray redundancy with 5 fan trays, and power supply redundancy.

The Cisco Nexus 9400 series supports Precision Time Protocol (PTP) with Class C timing accuracy for telecom as well as media profiles. Through PTP and synchronous Ethernet, it delivers frequency and time distribution with high accuracy.

Cisco provides two modes of operation for Cisco Nexus 9000 Series Switches. Organizations can deploy Cisco[®] Application Centric Infrastructure (Cisco ACI[®]) or Cisco NX-OS mode.



Figure 1.
Cisco Nexus 9400 Series Switch front-side




Figure 2. Cisco Nexus 9400 Series Switch rear-side




Figure 3. Cisco Nexus 9400 Series supervisor front-side




Figure 4.Cisco Nexus 9400 Series LEMs (N9K-X9400-8D, N9K-X9400-16W, and N9K-X9400-22L)

Table 1. Cisco Nexus 9400 Series LEMs

Model	Description	MACsec
N9K-X9400-8D	8p 400G QSFP-DD	All ports
N9K-X9400-16W	16p 200G QSFP56	All ports
N9K-X9400-22L	22p 10/25/50G SFP56	All ports

Features and benefits

The Cisco Nexus 9400-GX2 series switches provide the following features and benefits:

 Table 2.
 Features and benefits

Features	Description and benefits
Architectural flexibility	Cisco Nexus 9000 Series Switches support Cisco NX-OS VXLAN EVPN, Cisco Application Centric Infrastructure (Cisco ACI), Cisco IP Fabric for Media, Cisco Nexus Dashboard Data Broker, and IP-routed or Ethernet-switched Layer-2 fabrics using a comprehensive set of unicast and multicast IPv6/IPv4 and Ethernet protocols.
	 Purpose-built Cisco NX-OS Software operating system with comprehensive, proven innovations. The operating system is modular, with a dedicated process for each routing protocol: a design that isolates faults while increasing availability.
	 Industry-leading Cisco software-defined networking (SDN) solution with Cisco ACI support. Cisco ACI is a holistic, intent-driven architecture with centralized automation and policy-based application profiles.
	 Support for standards-based VXLAN EVPN fabrics, inclusive of hierarchical multisite support (Refer to VXLAN network with MP-BGP EVPN control plane for more information).
	 Three-tier BGP architectures, enabling horizontal, nonblocking IPv6 network fabrics at web scale.
	 Comprehensive protocol support for Layer-3 (v4 and v6) unicast and multicast routing protocol suites, including BGP, Open Shortest Path First (OSPF), Enhanced Interior Gateway Routing Protocol (EIGRP), Routing Information Protocol Version 2 (RIPv2), Protocol Independent Multicast Sparse Mode (PIM-SM), Source-Specific Multicast (SSM), and Multicast Source Discovery Protocol (MSDP).
	 Segment routing (SR and SRv6) allows the network to forward multiprotocol label switching (MPLS) packets and to engineer traffic without Resource Reservation Protocol (RSVP) traffic engineering (TE). It provides a control-plane alternative for increased network scalability and virtualization. Cisco IP Fabric for Media helps you migrate from an SDI router to an IP-based infrastructure. In an IP-based infrastructure, a single cable has the capacity to carry multiple bidirectional traffic flows and can support different flow sizes without requiring changes to the physical infrastructure.
	 Nexus Dashboard Data Broker provides customers with complete observability into their network and solution(s) that can help them identify and mitigate security threats, realize and remediate performance bottlenecks, adhere to data compliance, and have insight into capacity-planning operations.
Extensive programmability	 Day-0 automation through Power-On Auto Provisioning (POAP), drastically reducing provisioning time.
	 Industry-leading integrations for leading DevOps configuration management applications, such as Ansible. Extensive native YANG and industry-standard OpenConfig model support through RESTCONF/NETCONF/gNMI.
	REST API interacting with Data Management Engine (DME).
	 Model-driven telemetry, which enhances network observability. Third-party application hosting using Cisco Application Framework (CAF).
	• Hill d-party application hosting using cisco Application Framework (CAF).

Features	Description and benefits	
High scalability, flexibility, and	Flexible forwarding tables support up to two million shared entries.	
security	 IEEE 802.1ae MAC Security (MACsec) capability on all ports allows traffic encryption at the physical layer and provides secure server, border leaf, and leaf- to-spine connectivity. 	
AI/ML networking	Cisco Nexus 9400 Series support innovative congestion-management and flow-control algorithms along with the right latency and telemetry to meet the design requirements of Al/ML fabrics.	
	 Priority Flow Control (PFC) is a key capability supported on Cisco Nexus 9000 Series Switches that prevents Ethernet frame drops by signaling, controlling, and managing Ethernet flows along the path by sending pause frames to appropriate senders. 	
	 The platform also supports Explicit Congestion Notification (ECN), which provides end-to-end notification per IP flow by marking packets that experienced congestion, without dropping traffic. The platform is capable of tracking ECN statistics, including the number of marked packets that have experienced congestion. 	
	 The platform offers lossless transport for Remote Direct Memory Access (RDMA) over Converged Ethernet (RoCE) with the support of data-center bridging (DCB) protocols. 	
	 Enhanced Transmission Selection (ETS) reserves bandwidth per priority class in network contention situations. 	
	 Data Center Bridging Exchange Protocol (DCBX) can discover and exchange priority and bandwidth information with endpoints. 	
	 Weighted Random Early Detection (WRED) is a congestion-avoidance technique that allows Cisco Nexus 9000 Series Switches to detect and react to congestion in the network by marking flows that could cause congestion. 	
	 The platform offers Cisco's innovative intelligent buffer management, which offers the capability to distinguish mice and elephant flows and apply different queue-management schemes to them based on their network forwarding requirements in the event of link congestion. 	
	 Approximate Fair Dropping (AFD) with Elephant Trap (ETRAP). By using ETRAP, AFD distinguishes long-lived elephant flows from short-lived mice flows. ETRAP measures the byte counts of incoming flows and compares this against the user- defined ETRAP threshold. After a flow crosses the threshold, it becomes an elephant flow. 	
	 Dynamic Packet Prioritization (DPP) provides the capability of separating mice flows and elephant flows into two different queues so that buffer space can be allocated to them independently. 	
Hardware and software high availability	 Virtual Port-Channel (vPC) technology provides Layer-2 multipathing through the elimination of Spanning Tree Protocol (STP). It also enables fully utilized bisectional bandwidth and simplified Layer-2 logical topologies without the need to change the existing management and deployment models. 	
	 The 64-way equal-cost multipath (ECMP) routing enables the use of Layer-3 fat- tree designs. This feature helps organizations prevent network bottlenecks, increase resiliency, and add capacity with little network disruption. 	
	 Software maintenance upgrades (SMUs) contains fixes for a specific defect. They provide a quick resolution of critical issues. 	
	 In-service software upgrades (ISSUs) allow upgrades of device software while the switch continues to forward traffic. ISSU reduces or eliminates the downtime typically caused by software upgrades. 	
	• The switches use hot-swappable power-supply units (PSUs) with N+2 and fans with N+1 redundancy, respectively.	

Features	Description and benefits
Cisco Nexus Dashboard	 Cisco Nexus Dashboard is a platform that transforms data-center and cloud- network operations through simplicity, automation, and analytics. Cisco Nexus Dashboard Fabric Controller (NDFC), Cisco Nexus Dashboard Insights (NDI), Cisco Nexus Dashboard Orchestrator (NDO), and Cisco Nexus Dashboard Data Broker (NDDB) are integrated as services into Cisco Nexus Dashboard.
	 Cisco Nexus Dashboard is included with all Cisco Nexus 9000 switch tiered licenses. Cisco Nexus Dashboard Fabric Controller requires a Cisco Data Center Networking (DCN) Essentials license, Cisco Nexus Dashboard Orchestrator requires a Cisco DCN Advantage, and Cisco Nexus Dashboard Insights requires a Cisco DCN Premier or Cisco DCN Day-2 Ops add-on license.

Product specifications

 Table 3.
 Cisco Nexus 9400 Series Switch chassis specifications

Model	Cisco Nexus 9408 chassis
Number of LEM slots	8
Number of supervisor slots	1
Number of PSU	4 (2+2 redundancy)
Number of fans	5 (4+1 redundancy)
Chassis height	4 RU
Dimensions (H x W x D)	6.97 x 17.30 x 23.62 in
Weight	121.25 lb (55 kg)
Airflow direction	Port-side intake

 Table 4.
 Cisco Nexus 9400 Series supervisor, linecard, and switch-card specifications

Model	Dimensions (H x W x D)	Weight
N9K-C9400-SUP-A	6.73 x 1.16 x 9.45 in	2.65 lb (1.2 kg)
N9K-X9400-8D	6.73 x 1.88 x 9.45 in	3.75 lb (1.7 kg)
N9K-X9400-16W	6.73 x 1.88 x 9.45 in	4.12 lb (1.87 kg)
N9K-X9400-22L	6.73 x 1.88 x 9.45 in	3.63 lb (1.65 kg)
N9K-C9400-SW-GX2A	4.88 x 17.27 x 15.39 in	35.49 lb (16.1 kg)
N9K-C9400-FAN-PI	3.97 x 3.09 x 5.27 in	1.67 lb (0.76 kg)

 Table 5.
 Cisco Nexus 9400 Series system specifications

Description	Specification
Processor	Intel® Broadwell-DE-NS D-1633N, 6C @ 2.5GHz
DRAM	32GB DDR4
SSD	128GB
Console port	1x RJ45 1x RS232
Management port	1x 10/100/1000BASE-T 1x 1/10-Gbps SFP
USB port	1x USB 3.0

 Table 6.
 Cisco Nexus 9400 Series power specifications

Model	Typical power	Maximum power
N9K-C9400-SUP-A	50 W	75 W
N9K-X9400-8D	120 W	140 W
N9K-X9400-16W	100 W	145 W
N9K-X9400-22L	52 W	110 W
N9K-C9400-SW-GX2A	760 W	990 W

 Table 7.
 Cisco Nexus 9400 Series power-supply specifications

Model	Cisco Nexus 9400 AC power supply	Cisco Nexus 9400 DC power supply	Cisco Nexus 9400 HV power supply
PID	NXA-PAC-2KW-PI	NXA-PDC-2KW-PI	NXA-PHV-2KW-PI
Output power	2,000 W	2,000 W	2,000 W
Input voltage	90-140V AC 180-264V AC	-40 to -72V DC	90-140V AC 180-305V AC 192-400V DC
Input frequency	50/60 Hz	-	50/60 Hz
Connector	IEC60320 C14	Amphenol C10-638976-000	Anderson Power Product: Saf-D-Grid
Efficiency	80PLUS efficiency rating		80PLUS efficiency rating

Performance and scalability

Table 8. Cisco Nexus 9400 Series performance and scalability specifications

Item	Cisco Nexus 9400 Series Switches
umber of slices 4 slice-pairs	
Maximum number of IPv4 longest prefix match (LPM) routes* ~1 million	
Maximum number of IPv4 host entries*	~1 million
Maximum number of IPv6 longest prefix match (LPM) routes*	~500K
Maximum number of IPv6 host entries*	~1 million
Maximum number of MAC address entries*	~500K
Maximum number of multicast routes	256,000
Number of Internet Group Management Protocol (IGMP) snooping groups	Maximum: 32,000
Maximum number of access-control-list (ACL) entries	6000 ingress/slice3000 egress/sliceMax: 48,000 ingress, 24,000 egress
Maximum number of VLANs 4096**	
Number of virtual routing and forwarding (VRF) instances Maximum: 16,000	
Maximum number of ECMP paths 64	
Maximum number of port channels*	512
Maximum number of links in a port channel*	32
Number of active SPAN sessions	32 (four active)
Maximum number of VLANs in Rapid per-VLAN Spanning Tree (RPVST) 4K 4K	
laximum number of Hot-Standby Router Protocol (HSRP) groups 1000	
Maximum number of Multiple Spanning Tree (MST) instances 64	
Flow-table size	128K/slice
Number of Network Address Translation (NAT) entries	2000
Number of output queues	8

^{*}Refers to the hardware capacity. Please visit the Cisco Nexus 9000 Series Verified Scalability Guide and Cisco Application Policy Infrastructure Scalability Guide for the latest supported scalability numbers validated for specific software.

^{**127} VLANs out of 4096 are reserved.

Supported pluggable optics

For details on the optical modules available and the minimum software release required for each supported optical module, visit here.

Software licensing

The software packaging for the Cisco Nexus 9000 Series offers flexibility and a comprehensive feature set. The default system software has a comprehensive Layer-2 security and management feature set. To enable additional functions, including Layer-3 IP unicast and IP multicast routing and Cisco Nexus Dashboard Data Broker, you must install additional licenses. The licensing guide illustrates the software packaging and licensing available to enable advanced features. For the latest software release information and recommendations, refer to the product bulletin at https://www.cisco.com/go/nexus9000.

Ordering information

To order, please visit the Cisco Ordering Home Page.

For additional product numbers, including the Cisco Nexus 9400 Series bundle offerings, please check the Cisco Nexus 9400 Series information page or contact your local Cisco account representative. To download software, visit the Cisco Software Central.

Table 9. Cisco Nexus 9400 Series ordering information

Part #	Product description
N9K-C9408	Cisco Nexus 9400 chassis with 8 linecard slots
N9K-C9400-SUP-A	Cisco Nexus 9400 supervisor card with PTP, SyncE
N9K-X9400-8D	Cisco Nexus 9400 8p 400G QSFP-DD LEM
N9K-X9400-16W	Cisco Nexus 9400 16p 100/200G LEM
N9K-X9400-22L	Cisco Nexus 9400 22p 10/25/50G LEM
N9K-C9400-SW-GX2A	Cisco Nexus 9400 switch card
N9K-C9400-ACK	Cisco Nexus 9408 accessory kit
N9K-C9400-RMK	Cisco Nexus 9408 rack-mount kit
N9K-C9400-FAN-PI	Cisco Nexus 9408 fan (port-side intake)
NXA-PAC-2KW-PI	Cisco Nexus 9408 2KW AC power supply
NXA-PDC-2KW-PI	Cisco Nexus 9408 2KW DC power supply
NXA-PHV-2KW-PI	Cisco Nexus 9408 2KW high-voltage AC/DC power supply

Warranty information

The Cisco Nexus 9400 platform has a 1-year limited hardware warranty. The warranty includes hardware replacement with a 10-day turnaround from receipt of a Return Materials Authorization (RMA).

Product sustainability

Information about Cisco's Environmental, Social and Governance (ESG) initiatives and performance is provided in Cisco's CSR and sustainability reporting.

Table 10. Cisco environmental sustainability information

Sustainability topic		Reference	
General	Information on product-material-content laws and regulations	<u>Materials</u>	
	Information on electronic waste laws and regulations, including our products, batteries and packaging	WEEE Compliance	
	Information on product takeback and reuse program	Cisco Takeback and Reuse Program	
	Sustainability Inquiries	Contact: csr_inquiries@cisco.com	
Power	Power supply	Table 6. Product specifications: power supplies, typical and maximum power specifications	
Material	Product packaging weight and materials	Contact: environment@cisco.com	
	Weight	Table 3. Product specifications	

Service and support

Cisco offers a wide range of services to help accelerate your success in deploying and optimizing the Cisco Nexus 9400 Series Switch in your data center. The innovative Cisco Services offerings are delivered through a unique combination of people, processes, tools, and partners and are focused on helping you increase operation efficiency and improve your data-center network. Cisco Advanced Services use an architecture-led approach to help you align your data-center infrastructure with your business goals and achieve long-term value. Cisco SMARTnet® Service helps you resolve mission-critical problems with direct access at any time to Cisco network experts and award-winning resources.

Cisco Capital

Flexible payment solutions to help you achieve your objectives

Cisco Capital® makes it easier to get the right technology to achieve your objectives, enable business transformation, and stay competitive. We can help you reduce the total cost of ownership, conserve capital, and accelerate growth. In more than 100 countries, our flexible payment solutions can help you acquire hardware, software, services, and complementary third-party equipment in easy, predictable payments. <u>Learn more</u>.

For more information

For more information about the Cisco Nexus 9000 Series, please visit https://www.cisco.com/go/nexus9000.

Document history

New or revised topic	Described in	Date
Added N9K-X9400-22L	Table 4	March 18, 2024
Updated features and benefits	Table 2	April 15, 2024
Added performance and scalability	Table 8	April 15, 2024
Added Cisco Nexus 9400 LEMs	Table 1	May 6, 2024

Americas Headquarters Cisco Systems, Inc. San Jose, CA Asia Pacific Headquarters Cisco Systems (USA) Pte. Ltd. Singapore

Europe Headquarters Cisco Systems International BV Amsterdam, The Netherlands

Cisco has more than 200 offices worldwide. Addresses, phone numbers, and fax numbers are listed on the Cisco Website at https://www.cisco.com/go/offices.

Cisco and the Cisco logo are trademarks or registered trademarks of Cisco and/or its affiliates in the U.S. and other countries. To view a list of Cisco trademarks, go to this URL: https://www.cisco.com/go/trademarks. Third-party trademarks mentioned are the property of their respective owners. The use of the word partner does not imply a partnership relationship between Cisco and any other company. (1110R)

Printed in USA C78-3005692-03 05/24