ılıılıı cısco

Cisco ONS 15216 Mux/Demux 40-Channel Patch Panel and Cisco ONS 15216 Mux/Demux Patch Panel 50-GHz Interleaver De-Interleaver

Product Overview

The Cisco ONS 15216 Mux/Demux 40-Channel Patch Panel introduces athermal arrayed waveguide grating (AWG) technology, which allows passive dense wavelength-division multiplexing (DWDM) systems to have the same optical performance as systems using active-temperature-controlled AWG technology. This breakthrough lets enterprises and service providers deploy 80 channels of DWDM capacity, taking advantage of a reduced footprint while consuming no electricity.

Figure 1. Cisco ONS 15216 Mux/Demux 40-Channel Patch Panel



The Cisco ONS 15216 Mux/Demux 40-Channel Patch Panels (Figure 1) are standalone units that contain both a 40-channel optical multiplexer and a 40-channel optical de-multiplexer, which are precabled in the housing for easy and immediate operation. Two units are available, covering the even and odd numbered channels specified by the (International Telecommunication Union) ITU grid. The Cisco ONS 15216 Mux/Demux Patch Panel 50-GHz Interleaver De-Interleaver easily plugs into the Cisco ONS 15216 Mux/Demux 40-Channel Patch Panel for inservice capacity upgrade from 40 channels up to 80 channels in a 4 rack unit (RU) footprint, combining both the odd and even channel units. Figures 2 through 5 illustrate the different application configurations in which the Cisco ONS 15216 Mux/Demux 40-Channel Patch Panel Patch Panel can be deployed.

Features and Benefits

The Cisco ONS 15216 Mux/Demux 40-Channel Patch Panels and Cisco ONS 15216 Mux/Demux Patch Panel 50-GHz Interleaver De-Interleaver offer the following features and benefits:

- · Cost effective for DWDM applications
- · Best-in-class operational efficiency, with no electrical power requirements
- · Connector panel that slides forward and locks into place for easy access and maintenance
- · Patch panel front door that securely locks to prevent accidental tampering with the fiber connections
- Integrated cable routing guides that maintain fiber bend radius for optimal optical performance and prevent fibers from being pinched

- Low optical-insertion loss for improved distance and performance
- USB port for passive inventory
- Entire unit that comes preassembled



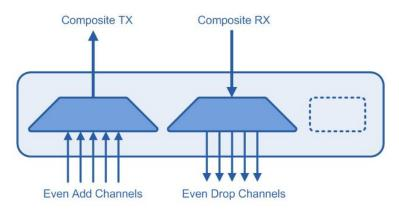
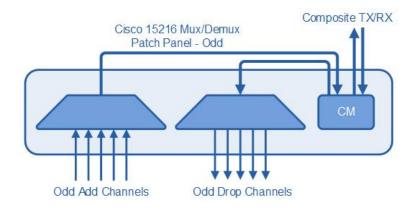


Figure 3. 40-Channel In-Service Upgrade to 80-Channel Standalone Configuration



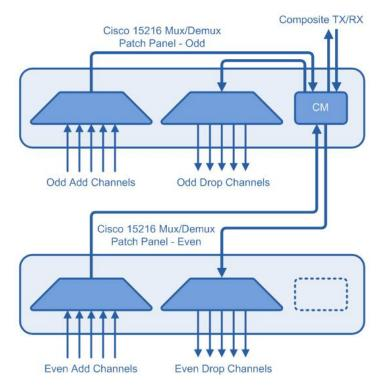
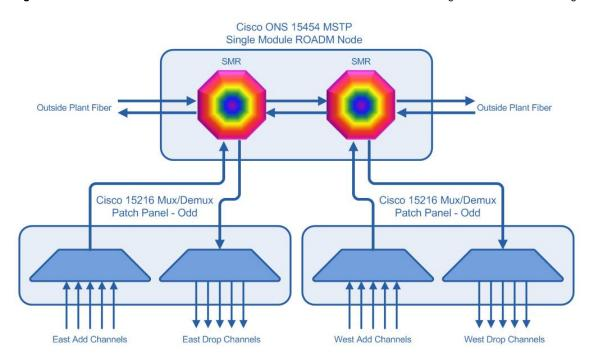


Figure 4. 80-Channel Standalone Configuration

Figure 5. Cisco ONS 15216 Mux/Demux 40-Channel Odd Patch Panel Connected to Single Module ROADM Configuration



Product Specifications

Tables 1 through 4 provide optical and mechanical specifications for the Cisco ONS 15216 Mux/Demux 40-Channel Patch Panel and the Cisco ONS 15216 Mux/Demux Patch Panel 50-GHz Interleaver De-Interleaver.Table 1.Cisco ONS 15216 Mux/Demux 40-Channel Patch Panel Channel Plan

Cisco Product Number 15216-MD-40-ODD		Cisco Product Number 15216-MD-40-EVEN			
Channel Id	Frequency (THz)	Wavelength (nm)	Channel Id	Frequency (THz)	Wavelength (nm)
1	195.9	1530.33	1	195.85	1530.72
2	195.8	1531.12	2	195.75	1531.51
3	195.7	1531.90	3	195.65	1532.29
4	195.6	1532.68	4	195.55	1533.07
5	195.5	1533.47	5	195.45	1533.86
6	195.4	1534.25	6	195.35	1534.64
7	195.3	1535.04	7	195.25	1535.43
8	195.2	1535.82	8	195.15	1536.22
9	195.1	1536.61	9	195.05	1537.00
10	195.0	1537.40	10	194.95	1537.79
11	194.9	1538.19	11	194.85	1538.58
12	194.8	1538.98	12	194.75	1539.37
13	194.7	1539.77	13	194.65	1540.16
14	194.6	1540.56	14	194.55	1540.95
15	194.5	1541.35	15	194.45	1541.75
16	194.4	1542.14	16	194.35	1542.54
17	194.3	1542.94	17	194.25	1543.33
18	194.2	1543.73	18	194.15	1544.13
19	194.1	1544.53	19	194.05	1544.92
20	194.0	1545.32	20	193.95	1545.72
21	193.9	1546.12	21	193.85	1546.52
22	193.8	1546.92	22	193.75	1547.32
23	193.7	1547.72	23	193.65	1548.11
24	193.6	1548.51	24	193.55	1548.91
25	193.5	1549.32	25	193.45	1549.72
26	193.4	1550.12	26	193.35	1550.52
27	193.3	1550.92	27	193.25	1551.32
28	193.2	1551.72	28	193.15	1552.12
29	193.1	1552.52	29	193.05	1552.93
30	193.0	1553.33	30	192.95	1553.73
31	192.9	1554.13	31	192.85	1554.54
32	192.8	1554.94	32	192.75	1555.34
33	192.7	1555.75	33	192.65	1556.15
34	192.6	1556.55	34	192.55	1556.96
35	192.5	1557.36	35	192.45	1557.77
36	192.4	1558.17	36	192.35	1558.58
37	192.3	1558.98	37	192.25	1559.39
38	192.2	1559.79	38	192.15	1560.20
39	192.1	1560.61	39	192.05	1561.01
40	192.0	1561.42	40	191.95	1561.83

Parameters	Specification
Maximum input optical power	300 mW
Insertion loss	4.5 dB – 6.5 dB
Drop adjacent channel isolation	20 dB
Drop nonadjacent channel isolation	30 dB
Drop crosstalk	16 dB
Add adjacent channel isolation	17 dB
Add nonadjacent channel isolation	30 dB
Add crosstalk	14 dB
Return loss	40 dB
Monitor add or drop loss	18 dB – 22 dB
Filter type	Athermal array waveguide
Polarization-dependent loss (PDL)	0.7 dB
Polarization mode dispersion (PMD)	0.5 ps
Insertion loss uniformity	1.5 dB
Chromatic dispersion (CD)	±12.0 ps per nm

Table 2. Optical Specifications for Cisco Product Number 15216-MD-40-ODD/EVEN

Table 3. Optical Specifications for Cisco Product Number 15216-MD-ID-50

Parameters	Minimum	
Maximum input optical power	300 mW	
Insertion loss	1.5 dB – 2.5 dB	
Insertion loss uniformity	0.5 dB	
Channel band ripple	0.3 dB	
Group delay ripple (GDR)	2.5 ps	
Chromatic dispersion (CD)	-20.0 ps per nm to 20.0 ps per nm	
Optical-return loss	40.0 dB	
Polarization-dependent loss (PDL)	0.4 dB	
Polarization mode dispersion (PMD)	0.3 ps	
De-Interleaver Specifications		
Operating bandwidth	-10 GHz to 10 GHz	
Adjacent channel isolation	25 dB	
Interleaver Specifications		
Operating bandwidth	-10 GHz to 10 GHz	
Adjacent channel isolation	25 dB	

Product Number	Parameters	Specification		
15216-MD-40-ODD= 15216-MD-40-EVEN=	Operating temperature range	32°F to 122°F (0°C to 50°C)		
15216-MD-ID-50=		41°F to 104°F (5°C to 40°C)		
15216-MD-40-ODD= 15216-MD-40-EVEN=	Dimensions (H x W x D)	3.45 x 17.21 x 10.895 in. (87.6 x 437.1 x 276.7 mm)		
	Weight	10.36 lb (4.7 kg)		
	Humidity	5% to 95% noncondensing		
	USB port power	400 mW to 600 mW		
15216-MD-ID-50=	Dimensions (H x W x D)	2.452 x 2.645 x 9.911 in. (62.2 x 67.2 x 251.7 mm)		
	Weight	1.54 lb (0.7 kg)		
	Humidity	5% to 95% noncondensing		
	USB port power	400 mW to 600 mW		
Connector type		LC UPC II		
USB		Туре А		

Table 4. Environmental and Mechanical Specifications

Table 5.Regulatory Compliance

Description	Specification	
Safety	GR-1089	
	UL60950/CSA 22.2 No. 60950-00	
	IEC 60950	
Environmental	GR-63-CORE	

Warranty Information

Find warranty information on Cisco.com at the Product Warranties page.

Ordering Information

To place an order, visit the <u>Cisco Ordering homepage</u>. To download software, visit the <u>Cisco Software Center</u>. For part numbers, refer to Table 6.

Table 6. Ordering Information

Product Name	Part Number
ONS 15216 40ch Mux Demux Patch Panel Odd	15216-MD-40-ODD=
ONS 15216 40ch Mux Demux Patch Panel Even	15216-MD-40-EVEN=
Mux/Demux Plugin Interleaver Module	15216-MD-ID-50=

Cisco Services

Cisco Services helps networks, applications, and the people who use them work together more effectively.

Today, the network is a strategic platform in a world that demands better integration between people, information, and ideas. The network works better when services, together with products, create solutions aligned with business needs and opportunities.

The unique Cisco Lifecycle approach to services defines the required activities at each phase of the network lifecycle to help ensure service excellence. With a collaborative delivery methodology that joins Cisco, our skilled network of partners, and our customers, we can achieve the best results.

For More Information

For more information about the Cisco ONS 15216 Mux/Demux 40-Channel Patch Panel and the ONS 15216 Mux/Demux Patch Panel 50-GHz Interleaver De-Interleaver, visit http://www.cisco.com/en/US/products/hw/optical/ps1996/ps1999/index.html or contact your local account representative.



Americas Headquarters Cisco Systems, Inc. San Jose, CA Asia Pacific Headquarters Cisco Systems (USA) Pte. Ltd. Singapore Europe Headquarters Cisco Systems International BV Amsterdam, The Netherlands

Cisco has more than 200 offices worldwide. Addresses, phone numbers, and fax numbers are listed on the Cisco Website at www.cisco.com/go/offices.

Cisco and the Cisco logo are trademarks or registered trademarks of Cisco and/or its affiliates in the U.S. and other countries. To view a list of Cisco trademarks, go to this URL: www.cisco.com/go/trademarks. Third party trademarks mentioned are the property of their respective owners. The use of the word partner does not imply a partnership relationship between Cisco and any other company. (1110R)

Printed in USA